## Honorzir SHTPM



Aidite Aidite (Qinhuangdao) Technology Co.,Ltd. Tel: 0086-335-8587898 Web: www.aidite.com Email: info@aidite.com CFDA ISO13485 (€0197 FDAK111291



www.aidite.com





All indications | Perfect strength | Fewer processes

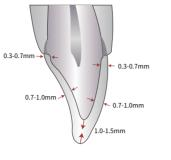
Everyone with a healthy and beautiful smile



Incisal layer 53% Translucency 700 MPa

**Cervical layer** 43% Translucency 1050 MPa

### [Ideal design and preparation guidance »»





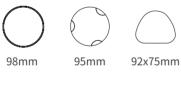
Veneer

### [Shade and dimension »»



### [Material parameters and use system »

Color	Vita 16 colors/OM1/OM2/OM3	
Aesthetic	Super high translucency	$\bigcirc$
Sintered density	≥6.0g/cm <sup>3</sup>	98mm
Bending strength	Cervical part 1050MPa	
Fracture toughness	5Mpam <sup>0.5</sup>	
Hardness (Hv10)	1250	Sirona
		-



Other

Indications for use »»







crown



Full arch crown

bridge



Full crown

bridge



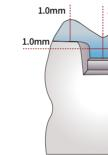


Full contour screw retained bridge

## Implant

# Anterior Crown 1.0mm

Inlay

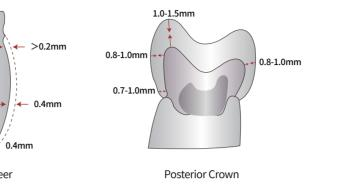


Onlay

### [Digital work flow »

SHTPM is one incredible material, which can be used in the above systems, but it is also part of an entire digital workflow. From the initial intraoral scan right through to the final restoration, Aidite have validated workflows with equipment and materials for the whole process. Faster production times, higher quality, full technical and engineering support, through our dealers and ourselves, 24/7 worldwide. With SHTPM, you are not just purchasing any ordinary zirconia disc, but investing in a part of a wider dedicated system, benefitting the whole dental team and their patients. Dentists are requesting a SHTPM restoration, once they see the difference.





1.0mm



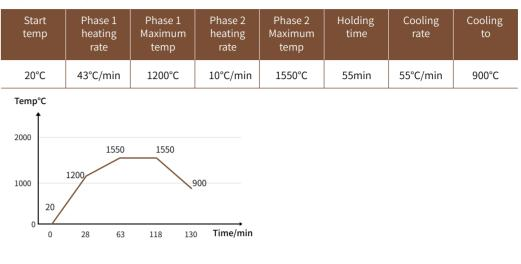
See table for recommended ideal design parameters

Bridge

### [Sintering curve »>

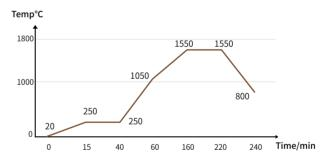
### 2 hours fast sintering cycle

Single unit& Bridge up to 3 units



### 4-6 units

Start temp	Phase 1 heating rate	Phase 1 Maximum temp	Holding time	Phase 2 heating rate	Phase 2 Maximum temp	Phase 3 heating rate	Phase 3 Maximum temp	Holding time	Cooling rate	Cooling to
20°C	16°C/min	250°C	25min	40°C/min	1050°C	5°C/min	1550°C	60min	38°C/min	800°C



### 7 units and above

Start temp		Phase 1 Maximum temp		Phase 2 heating rate	Phase 2 Maximum temp		Phase 3 Maximum temp	Phase 3 heating rate	Holding time	Cooling rate	Cooling to
20°C	16°C/min	250°C	25min	7°C/min	900°C	30min	3°C/min	1530°C	120min	8°C/min	300°C

